
EARLY COLLEGE

Application Help Guide





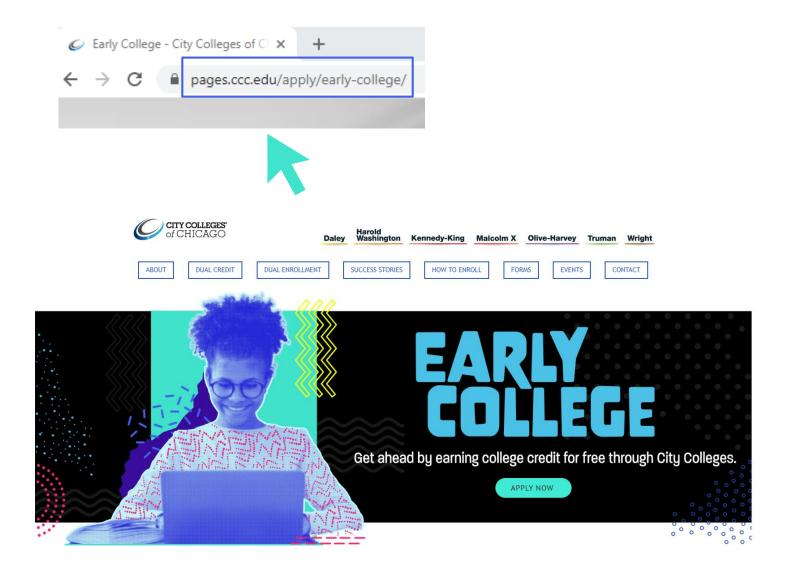
Early College Application Help Guide

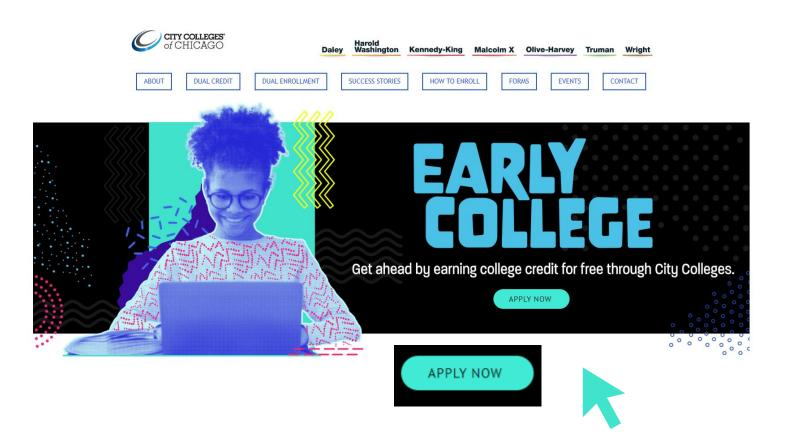
Congratulations! Your interest in the Early College program at City Colleges of Chicago shows a dedication to your education and your future that you should be proud of. Here, we'll walk through the application process so that you don't miss a step.

In order to participate in our Early College program, you must first apply as a student to City Colleges of Chicago.



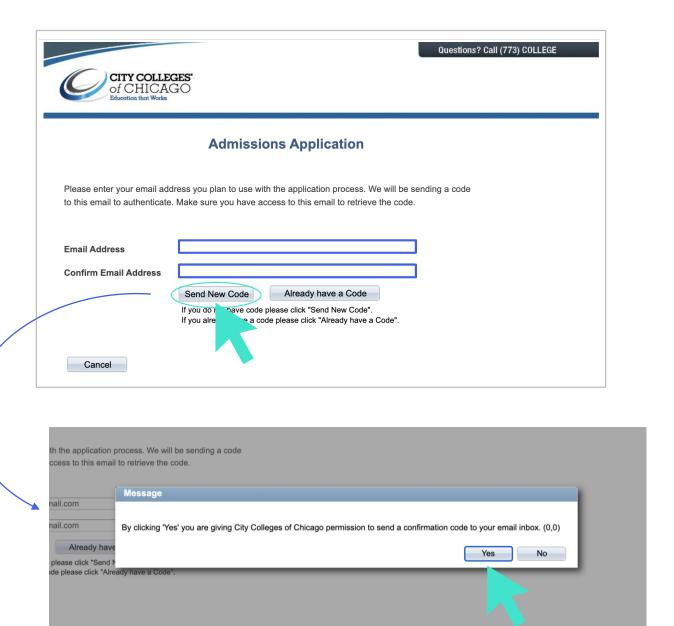
Head to https://pages.ccc.edu/apply/early-college/ to get started.



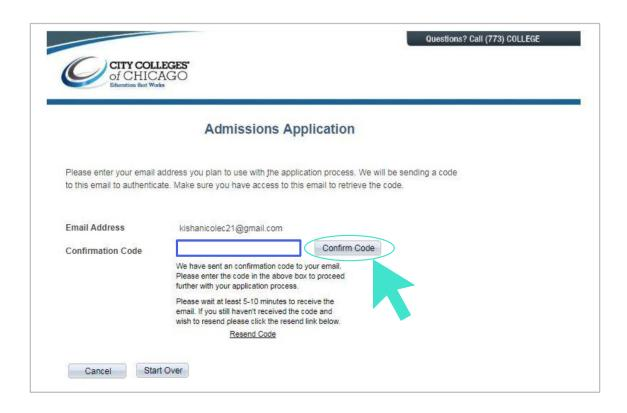


Click on the button that says, "Apply Now."

Type your personal email address. Clicking "Send New Code" will send a confirmation code to your email inbox that is required to complete the application.



Use the confirmation code sent to your personal email to continue the application process.



If your email is already on file, you will need to contact us at 773-COLLEGE for further assistance.



After entering the confirmation code, you will be directed to the City Colleges application. Please fill out all required fields, indicated by an asterisk (*).

Earn college credit while still in high school as a dual credit/enrollment student.		
*I plan to start classes in:	Fall 2022 💙	
*I plan to attend:	Wilbur Wright College	
Dual Enrollment/Dual Credit (Currently attending high school)		
	*Select your Graduation Year: 2024	

Name	
*Legal First Name: *Legal Last Name:	Middle Name:
Other Last Name(s): Name Suffix:	If you have changed your name, please list your previous last name here.
*Personal Pronoun	V

Address

If you are in a temporary living situation, please select an option below that best describes your housing